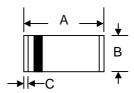


SURFACE MOUNT FAST SWITCHING DIODE

Features

- Fast Switching Speed
- Glass Package Version for High Reliability
- High Conductance
- Available in Both Through-Hole and Surface Mount Versions



Mechanical Data

Case: MiniMELF, Molded Glass

 Terminals: Plated Leads Solderable per MIL-STD-202, Method 208

Polarity: Cathode BandWeight: 0.05 grams

Marking: Cathode Band Only

Lead Free: For RoHS / Lead Free Version,
 Add "-LF" Suffix to Part Number, See Page 4

MiniMELF				
Dim	MIn	Max		
Α	3.30	3.70		
В	1.30	1.60		
С	0.28	0.50		
All Dimensions in mm				

Maximum Ratings @T_A=25°C unless otherwise specified

Characteristic	Symbol	Value	Unit
Non-Repetitive Peak Reverse Voltage	VRM	100	V
Peak Repetitive Reverse Voltage Working Peak Reverse Voltage DC Blocking Voltage	Vrrm Vrwm Vr	75	V
RMS Reverse Voltage	VR(RMS)	53	V
Forward Continuous Current (Note 1)	IFM	300	mA
Rectified Current (Average), Half Wave Rectification with Resistive Load and $f \geq 50 \text{MHz}$ (Note 1)	lo	150	mA
Non-Repetitive Peak Forward Surge Current @ t = 1.0s @ t = 1.0µs	IFSM	1.0 2.0	А
Power Dissipation (Note 1) Derate Above 25°C	Pd	500 1.68	mW mW/°C
Thermal Resistance, Junction to Ambient Air (Note 1)	R θ JA	300	K/W
Operating and Storage Temperature Range	Тj, Тsтg	-65 to +175	°C

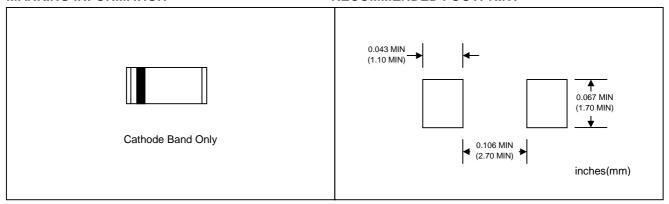
Note: 1. Diode on Ceramic Substrate 10mm x 8mm x 0.7mm.

$\textbf{Electrical Characteristics} \ @T_{A} = 25^{\circ}C \ unless \ otherwise \ specified$

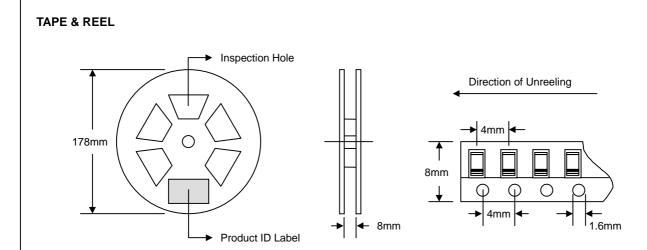
Characteristic	Symbol	Min	Max	Unit	Test Condition
Maximum Forward Voltage	VFM		1.0	V	I _F = 10mA
Maximum Peak Reverse Current	IRM	_	5.0 50 30 25	μΑ μΑ μΑ nA	$V_R = 75V$ $V_R = 70V$, $T_j = 150$ °C $V_R = 20V$, $T_j = 150$ °C $V_R = 20V$
Capacitance	Cj	_	4.0	pF	V _R = 0, f = 1.0MHz
Reverse Recovery Time	trr	_	4.0	ns	I_F = 10mA to I_R = 1.0mA V_R = 6.0V, R_L = 100 Ω

MARKING INFORMATION

RECOMMENDED FOOTPRINT



PACKAGING INFORMATION



Reel Diameter	Quantity	Inner Box Size	Quantity	Carton Size	Quantity	Approx. Gross Weight (KG)
(mm)	(PCS)	L x W x H (mm)	(PCS)	L x W x H (mm)	(PCS)	
178	2,500	185 x 120 x 185	25,000	400 x 273 x 415	200,000	13.5

Note: 1. Anti-static plastic reel, white or water clear or blue color. Inspection hole might be varied in different alignment.

2. Components are packed in accordance with EIA standard 481-1 and 481-2.

ORDERING INFORMATION

Product No.	Package Type	Shipping Quantity		
LL4148-T1	MiniMELF	2500/Tape & Reel		

- 1. Shipping quantity given is for minimum packing quantity only. For minimum
- order quantity, please consult the Sales Department.

 To order RoHS / Lead Free version (with Lead Free finish), add "-LF" suffix to part number above. For example, LL4148-T1-LF. 2.

Won-Top Electronics Co., Ltd (WTE) has checked all information carefully and believes it to be correct and accurate. However, WTE cannot assume any responsibility for inaccuracies. Furthermore, this information does not give the purchaser of semiconductor devices any license under patent rights to manufacturer. WTE reserves the right to change any or all information herein without further notice.

WARNING: DO NOT USE IN LIFE SUPPORT EQUIPMENT. WTE power semiconductor products are not authorized for use as critical components in life support devices or systems without the express written approval.

Won-Top Electronics Co., Ltd.

No. 44 Yu Kang North 3rd Road, Chine Chen Dist., Kaohsiung, Taiwan

Phone: 886-7-822-5408 or 886-7-822-5410

Fax: 886-7-822-5417 Email: sales@wontop.com Internet: http://www.wontop.com

We power your everyday.